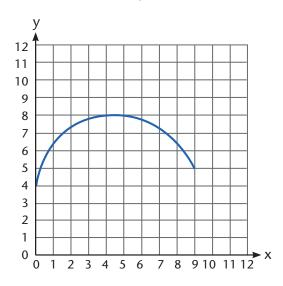


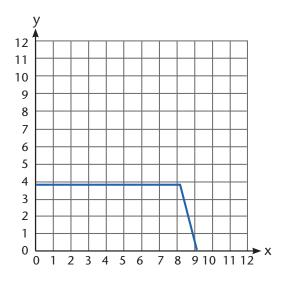
## **Basketball Scenarios**

Each graph shows the path of the ball during a play made in a basketball game. For each graph, come up with and record a scenario that the graph illustrates.

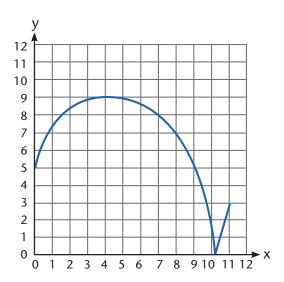
**Graph** Scenario



.....



Graph Scenario



.....

